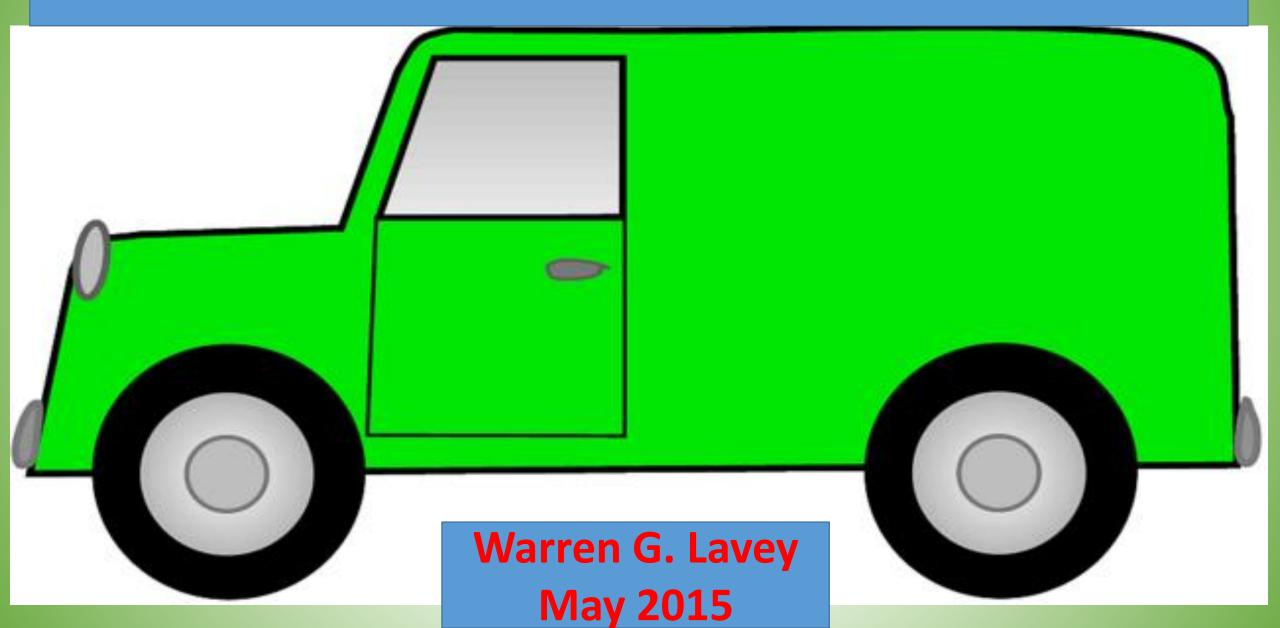
# **Best Value: Cleaner Transportation Services**



**GSA** A Federal Strategic Sourcing Initiative

#### 2013 RFP, 2014 contract

- 15 agencies on acquisition team; more participants
- 1 base year plus 2 annual options
- Over \$200 million annually
- Master Task Orders to UPS, FedEx

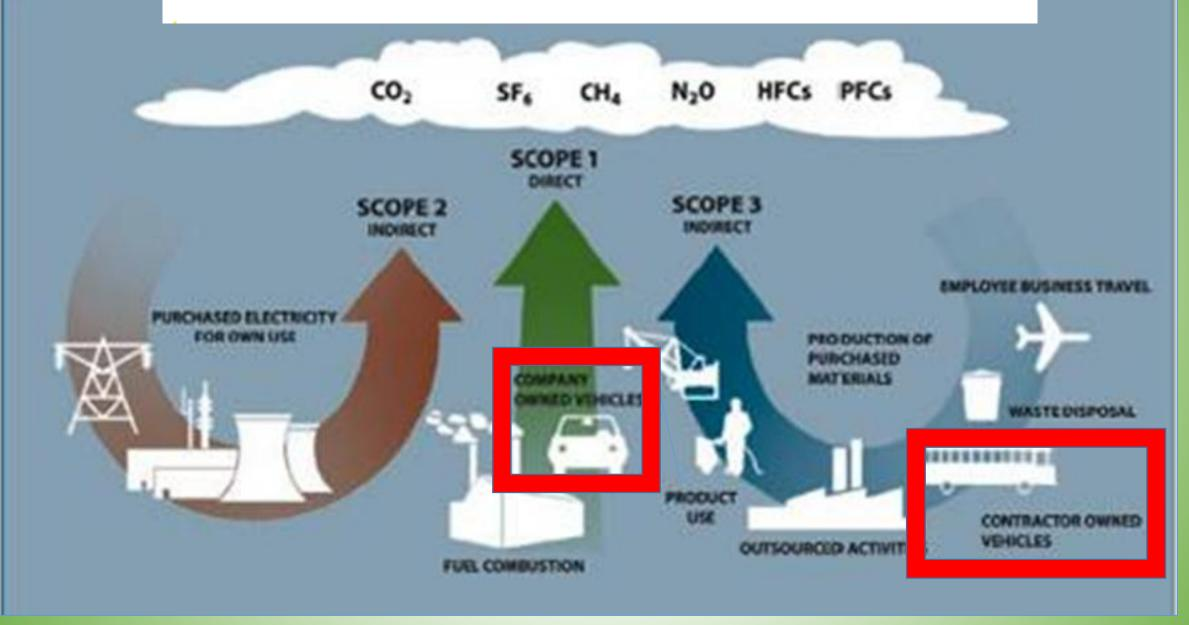


# **Executive Order 13514** (2009) **Lead by Example in Energy and Environment**

- Agency fleets
  - GHG and petroleum reduction targets
  - Sustainability performance plans
  - Annual reporting
  - OMB scorecard
- Supply chain GHGs
  - Pursue opportunities with vendors to reduce
  - Specifies delivery services

#### Executive Order 13514

#### Federal Leadership in Environmental, Energy, and Economic Performance



#### **EO 13514 Framework Spurs Progress in Agency Fleets**

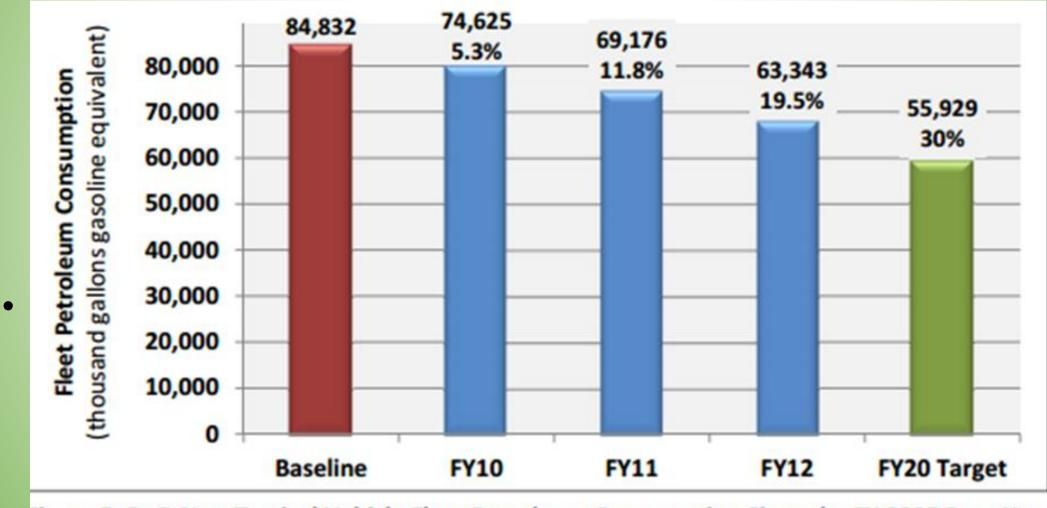
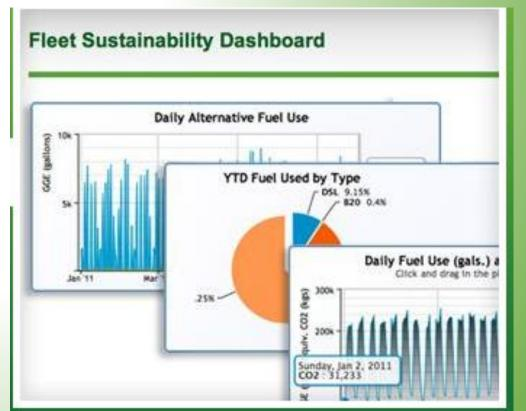


Figure 5. DoD Non-Tactical Vehicle Fleet Petroleum Consumption Since the FY 2005 Base Year

# **Some Highlights of 2013 Federal Fleet Report**

- Vehicles
  - 635,748 vehicles traveling 4.8 billion miles
  - 55% gas, 13% diesel, 28% E85
  - 111,859 medium- and heavy-duty trucks (average about 6,700 miles)
- Fuel
  - 383,257,400 gasoline gallon equivalents
  - \$1.33 billion
  - 94% gas and diesel, 5% ethanol/E85



# **Background for DDS3 Environmental Provisions**

 Agencies don't obtain info on contractors' emissions, fuel use

- No provisions in DDS1 (2006), DDS2 (2010)
- Some GSA solicitations encouraged SmartWay
  - Not requirement or evaluation weight
  - 2011 & 2012 for W. and E. Distribution Centers

# **Background for DDS3 Environmental Provisions**

 Agencies don't obtain info on contractors' emissions, fuel use

- No provisions in DDS1 (2006), DDS2
- Some GSA solicitations encouraged
  - Not requirement or evaluation weight
  - 2011 & 2012 for W. and E. Distribution Centers

Behind Corporate Best Practices Approximately 90% of federal agencies' carbon footprint lies in the products and services they purchase.

GSA

Approximately 90% of federal agencies' carbon footprint lies in the products and services they purchase.

Harm to the environment, including GHGs, has quantifiable costs and negative impacts on the economy and federal agency operations.

• Bidders MUST belong to SmartWay (or report annual GHG emissions to GSA/DOE using agencies' process)

- Bidders MUST belong to SmartWay (or report annual GHG emissions to GSA/DOE using agencies' process)
- Bidders must submit company-wide baseline and annual data
  - Emissions GHG, PM, NOx
  - Fuel consumption by type diesel, biodiesel, CNG, LNG, electric, hybrid, propane, other

- Bidders MUST belong to SmartWay (or report annual GHG emissions to GSA/DOE using agencies' process)
- Bidders must submit company-wide baseline and annual data
  - Emissions GHG, PM, NOx
  - Fuel consumption by type diesel, biodiesel, CNG, LNG, electric, hybrid, propane, other
- Bidders must submit company-wide plans and commitments
  - Reduce emissions and use of petroleum fuels
  - Annual reporting and remedies for shortfalls


- Bidders MUST belong to SmartWay (or report annual GHG emissions to GSA/DOE using agencies' process)
- Bidders must submit company-wide baseline and annual data
  - Emissions GHG, PM, NOx
  - Fuel consumption by type diesel, biodiesel, CNG, LNG, electric, hybrid, propane, other
- Bidders must submit company-wide plans and commitments
  - Reduce emissions and use of petroleum fuels
  - Annual reporting and remedies for shortfalls
- Bidders must report GHG emissions for deliveries by agency annually

# **DDS3 Evaluation**

#### **Monetizing impacts of bidders' carbon emissions**

- Bidders estimated emissions for representative set of deliveries
- Evaluation applied "social cost of carbon" (\$37/ton)
- Evaluation considered bidders' carbon impact along with price and past performance





#### **DDS3 Contract Performance**

- Environmental factors in annual performance management reviews
  - Track contractors' alternative fuel and vehicle use against goals for continual improvement
- Annual reports to each agency on GHG emissions from deliveries
  - Allows agencies to begin managing and reporting GHG emissions in their supply chain



#### **Subsequent Developments**

Other fed contracts?

States?

**DoD** failed to include environmental provisions in Total Delivery Services RFP/contracts (2014)

- State of Illinois RFP/contract for delivery services (2014)
  - Illinois Transportation Sustainability Procurement
    Program Act (2013)
  - 20% of evaluation points for emissions, energy use, fuels
  - Maintain/improve SmartWay Performance Rank

#### **Executive Order 13693** (March 2015) **Planning for Federal Sustainability in the Next Decade**

- Agencies shall, where life-cycle cost effective, promote sustainable acquisitions by including to the maximum extent practicable ...
   SmartWay Transport partners and SmartWay products (fuel efficient products and services) ....
- Seven largest procuring agencies shall annually implement at least five new procurements annually with evaluation and performance requirements considering contractor emissions
- Revoked EO 13514



#### Sustainable Purchasing of Transportation Services